

nmma.org

ECONOMIC SIGNIFICANCE OF RECREATIONAL BOATING IN

FLORIDA

CONGRESSIONAL DISTRICT 16

Number of Recreational Boats*

38,503

Recreational Boating Industry Businesses

283

Total Jobs

4.074

Annual Recreational Boating-Related Spending

\$212.0 MILLION




TOTAL ANNUAL **ECONOMIC IMPACT**

\$506.7 MILLION

RECREATIONAL BOATS IN FL-16

RECREATIONAL BOATS IN	
TOTAL BOATS*	> 38,503
REGISTERED BOATS	38,503
Power boats	32,461
PWCs	4,003
Sailboats	1,726
Other Boats	313
HOUSEHOLDS PER BOAT	8.1









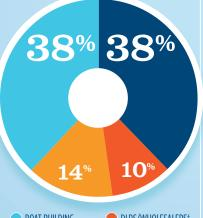




RECREATIONAL BOATING **CREATES JOBS IN FL-16**

TOTAL BOATING JOBS	3,236
Boat Building	1,243
Motor / Engine Mfgr.	-
Accessory / Supplies Mfgr.	437
Dealers / Wholesalers	338
Boat Services	1,218







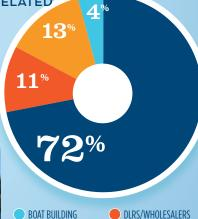


ACC./SUPPLIES MFGR.

RECREATIONAL BOATING-RELATED **BUSINESSES IN FL-16**

TOTAL BUSINESSES	283
Boat Building	10
Motor / Engine Mfgr.	-
Accessory / Supplies Mfgr.	36
Dealers / Wholesalers	32
Boat Services	205





- BOAT BUILDING MOTOR/ENG. MFGR. †
- ACC./SUPPLIES MFGR
- BOAT SERVICES

\$320.7 MILLION

ESTIMATED JOBS IMPACT OF RECREATIONAL BOATING-RELATED SPENDING IN FL-16

EST. TOTAL JOBS	4,074
EST. TOTAL LABOR INCOME	\$169.0
Est. Direct Income Fst. Indirect Income	\$69.8 \$41.0
Est. Induced Income	\$41.0 \$58.2



INDUCED JOBS	İİİ
740 INDIRECT JOBS	P
2,004	

DIRECT JOBS

RECREATIONAL BOATING **INDUSTRY SALES IN FL-16**

	MILLIONS
Boat Building	\$320.7
Motor / Engine Mfgr.	\$0.0
Accessory / Supplies Mfgr.	\$91.6
TOTAL MFGR. SALES	\$412.3
Dealers / Wholesalers	\$137.2
Boat Services	\$290.5
TOTAL RETAIL & SERVICES SALES	\$427.7
DOAT DUILDING DIDC/WIL	IULECVIEDE

- **BOAT BUILDING**
- DLRS/WHOLESALERS BOAT SERVICES
- MOTOR/ENG. MFGR. ACC./SUPPLIES MFGR.

\$0.0 MILLION **\$91.6** MILLION **\$137.2** MILLION **\$290.5** MILLION

^{*} Total boats are registered boats as reported by states to the USCG.